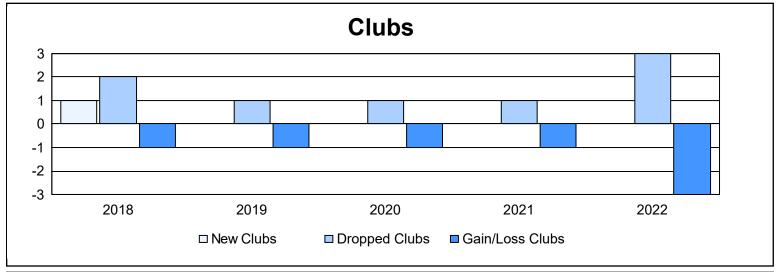
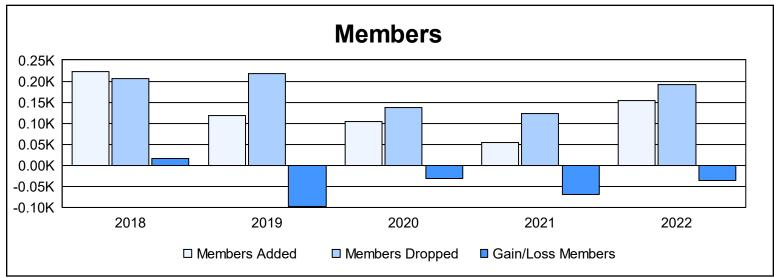
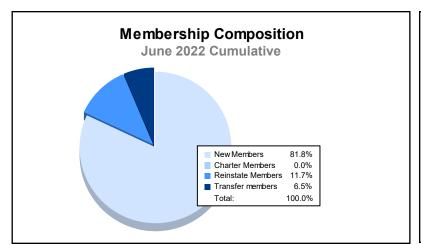
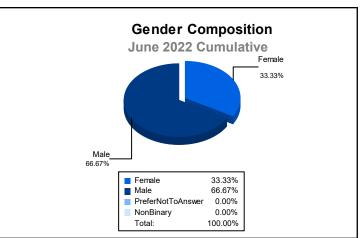
District 4 A3 As of June 2022 Cumulative

Year	New Clubs	Dropped Clubs	Gain/ Loss Clubs	New Members	Charter Members	Reinstate Members	Transfer Members	Total Member Added	Total Members Dropped	Gain/ Loss Members
2017-2018	1	2	-1	171	25	14	13	223	206	17
2018-2019	0	1	-1	101	1	6	10	118	217	-99
2019-2020	0	1	-1	99	0	3	2	104	136	-32
2020-2021	0	1	-1	47	0	3	4	54	123	-69
2021-2022	0	3	-3	126	0	18	10	154	191	-37
Average	0	2	-1	109	5	9	8	131	175	-44









MBR0065 Page 2 of 2 9/12/2022 2:34:28PM